

Shareholder Business Opportunities for Nome

- Trucking
- Hotel & accommodations
- Construction activities
- Temporary hire
- Car/truck rentals
- Heavy equipment rentals.
- Building & Office rentals
- Fuel Supply
- Advance Notice of
 Business Opportunities



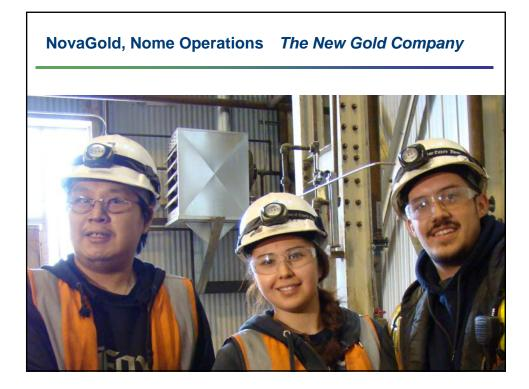












Presentation Summary

- Introduction
- Project Overview
- Review of 2007 Activities
- Environmental Overview 2007
- 2008 Planned Activities
- Discussion

NovaGold

AMEX/TSX: NG



Rock Creek 2007 Progress

•Ore was mined and stockpiled, but no milling activities took place;

•All development rock generated was used for construction purposes, therefore no development rock stockpiles were constructed;

•Stage 1 (Commissioning Dam) of the Tailings Storage Facility was under construction;

•Components of the stormwater management system, including the diversion ditches were under construction;

•The inert solid waste landfill facilities were not operational;

•No underground injection of treated mine dewatering wastewater took place;

•The baseline groundwater and surface water monitoring programs continued.

NovaGold

AMEX/TSX: NG

Facility Infrastructure Progress

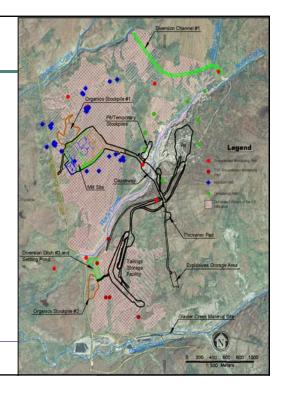
- Open Pit
- Mill Site
- Ore Stockpile
- Waste Rock Stockpiles
- Organic Stockpiles
- Tailings Storage Facility
- Diversion Controls and

Sedimentation Ponds

•Hydrology Studies

NovaGold

•Resource Development



| Mining and Milling Quantities at Rock Creek | | | | | | |
|---------------------------------------------|------------|----------------------|------------------------|--|--|--|
| Description | Units | 2007 | 2008 Plan | | | |
| Mill Production | Tons | 0 | 1,660,000 | | | |
| Topsoil Salvaged and Stockpiled | CY | 305,800 | 597,600 | | | |
| Ore Mined | Tons CY | 78,700 34,500 | 1,660,000 735,700 | | | |
| Development Rock | Tons CY | 1,783,500 781,900 | 3,754,500 1,810,800 | | | |
| | | | | | | |





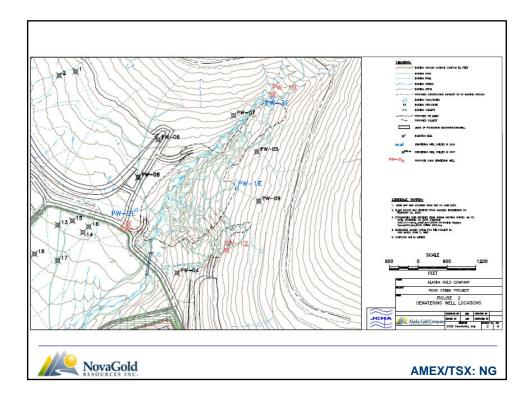


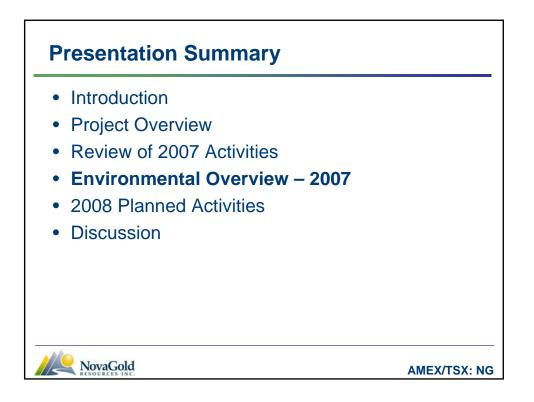


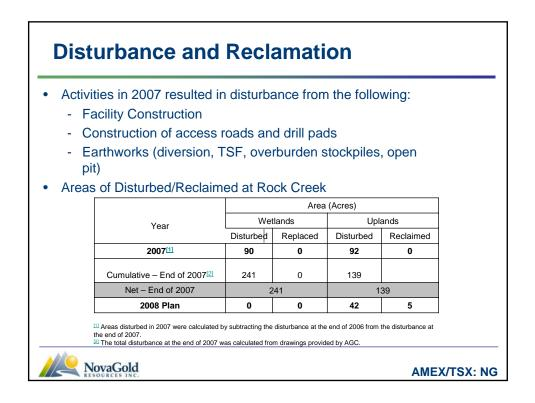


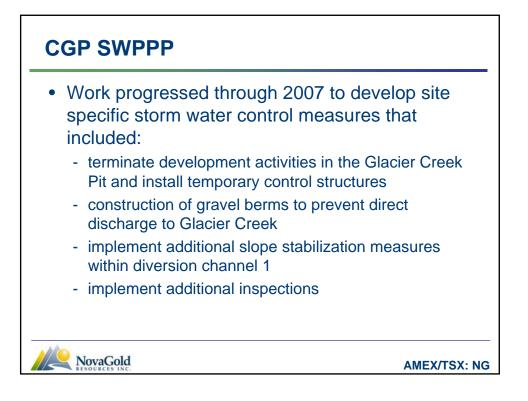


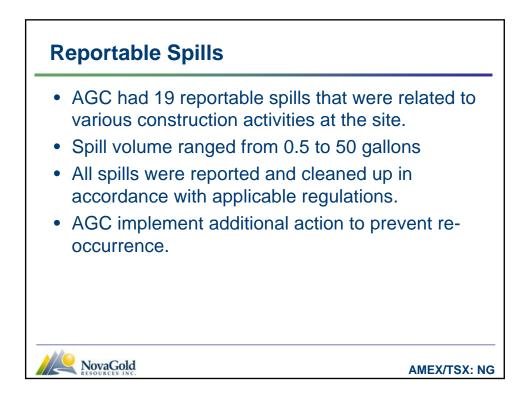


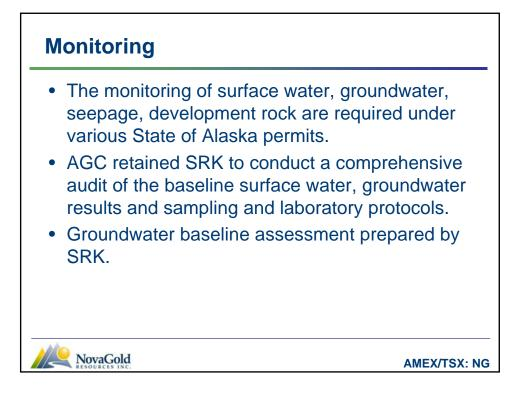


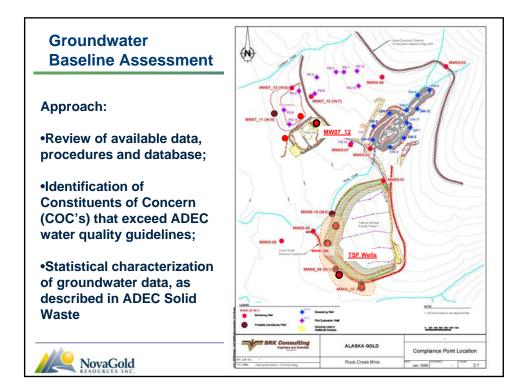






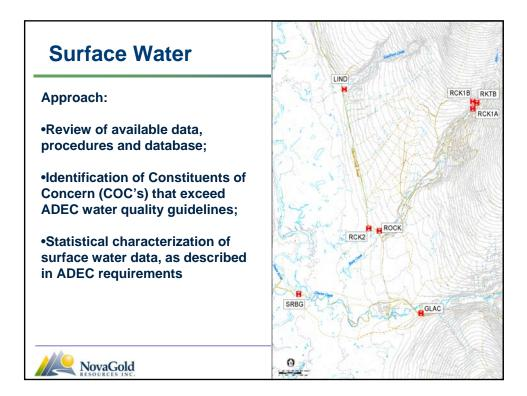


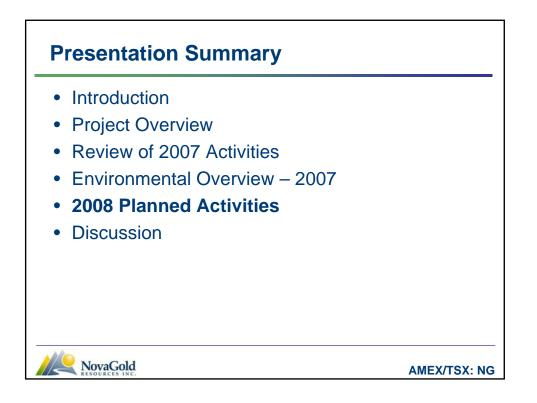




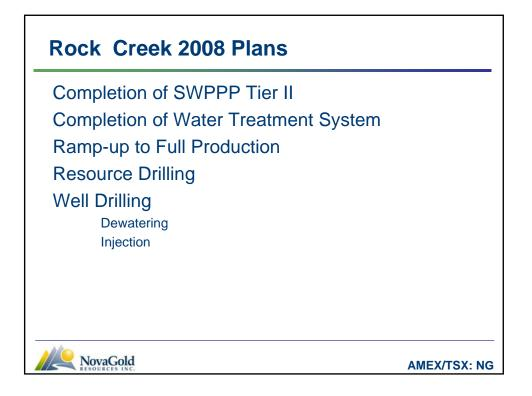
•Arsenic (As) and Manganese (Mn) only parameters to exceed Alaska Water Quality Standards at TSF •Arsenic (As) only parameter to exceed Alaska Water Quality Standards at Injection Wellfield


| Parameter | Al | aska Water Quality Standards | TSF | Inj. Wells |
|--------------------------|----|------------------------------|--------|------------|
| pH (units) | F | >6.5 and <8.5 | 7.31 | 7.52 |
| Sulfate (mg/L) | F | 250 | 35.97 | 40.32 |
| Ammonia (mg/L) | F | 500 | 0.12 | 0.07 |
| Nitrate & Nitrite (mg/L) | F | 10 | 0.09 | 0.06 |
| Cyanide (Total) (mg/L) | F | 0.2 | 0 | 0 |
| Cyanide (WAD) (mg/L) | F | 0.0052 | 0 | 0 |
| Aluminum (µg/L) | F | 87 | 54.59 | 15.6 |
| Arsenic (µg/L) | F | 10 | 217.9 | 569 |
| Cadmium (µg/L) | D | 0.64 | 0.25 | 0.25 |
| Copper (µg/L) | D | 29.28 | 0.61 | 0.92 |
| lron (μg/l) | F | 1 | 0.91 | 0.69 |
| Manganese (µg/L) | F | 50 | 215.5 | 35.05 |
| Selenium (µg/l) | F | 4.6 | 2.5 | 2.5 |
| Zinc (µg/l) | D | 379 | 128.52 | 8.15 |

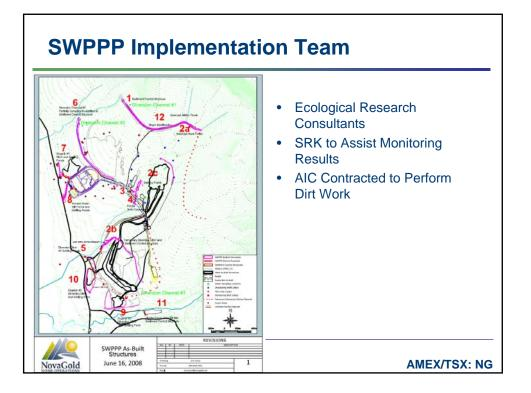


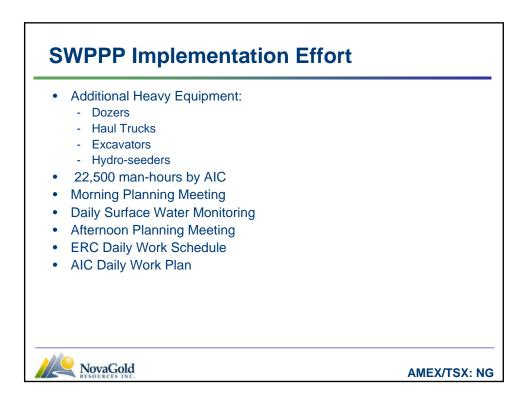





















| Description Fotal Capacity | Units m3 | Stockpile #1 1,225,000 | Stockpile #2 Stoo 185,000 | kpile #3 640,000 | Total 2,050,000 |
|-----------------------------------------|---------------|--------------------------------------------------------------------------------------------------------------------------------------------------------------------------------------------------------------------------------------------------------------------------------------------------------------------------------------------------------------------------------------------------------------------------------------------------------------------------------------------------------------------------------------------------------------------------------------------------------------------------------------------------------------------------------------------------------------------------------------------------------------------------------------------------------------------------------------------------------------------------------------------------------------------------------------------------------------------------------------------------------------------------------------------------------------------------------------------------------------------------------------------------------------------------------------------------------------------------------------------------------------------------------------------------------------------------------------------------------------------------------------------------------------------------------------------------------------------------------------------------------------------------------------------------------------------------------------------------------------------------------------------------------------------------------------------------------------------------------------------------------------------------------------------------------------------------------------------------------------------------------------------------------------------------------------------------------------------------------------------------------------------------------------------------------------------------------------------------------------------------------|------------------------------------------------------------------------------------------------------------------|---------------------|--------------------|
| Fotal Volume | ino | 1,220,000 | 100,000 | 040,000 | 2,000,000 |
| End of 2006 | m3 | 160.557 | 0 | 0 | 160,557 |
| /olume Placed - 2007 | m3 | 93,814 | 140,000 | 0 | 233,814 |
| Total Volume End of 2007 End of 2007 | m3 | 254,371 | 140,000 | 0 | 394,371 |
| Capacity Remaining | m3 % | 970,629 79% | 45,000 24% | 640,000 100% | 1,655,629 81% |
| /olume Placed – | | | | | |
| 2008 Plan | m3 | 0 | 45,000 | 411,898 | 456,898 |
| Fotal Volume End of 2008 End of 2008 | m3 | 254,371 | 185,000 | 411,898 | 851,269 |
| Capacity Remaining | m3 | 970,629 | 0 | 228,102 | 1,198,731 |
| ALL DATE | % | 79% | 0% | 36% | 58% |
| M | Tionx)3 | | | ALL NOT | 1.70 |
| - Diant | | and the second second | and the second | The second | Y Y A |
| - 16 TAT | | The state made | CE. | - I Sail | |
| | | and the second second | | | - Constanting |
| ALC: NOT | 国地域 () | and a state of the | | | The state |
| | Cast of the | | and the second | | and in succession |
| | | | | | |

<text><text><text>

